



PROTOCOL INTERFACE MODULE (PIM)

Connect Solartron's Orbit® Network to the world's leading PLC protocols



DESCRIPTION

Solartron Metrology's Protocol Interface Module (PIM) provides a simple way of interfacing the Orbit® Digital Measuring Network to most Programmable Logic Controllers (PLCs). A distinct PIM is created for each protocol, including:

- Ethernet/IP™
- ➢ ProfiNet ™
- > EtherCat ™
- Modbus TCP
- ➤ CC Link ™
 - MODBUS RTU (RS485 Serial) can be interfaced using Solartron's standard MODIM Interface. (PSIM required)

The PIM includes the following features:

- Communicate with up to 150 Orbit modules with Explicit Messaging or 50 with Cyclic Messaging
- Power up to 10 Orbit modules (depending on type). (A PSIM can be used when more than 10 is required)
- Connect any Solartron Digital sensor including lasers
- Connect 3rd party sensors via the Analog Interface Module (AIM)
- Set up via free software interface

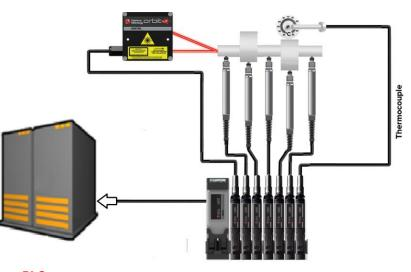



Precision. Quality. Reliability





PIM PLC Interface to Orbit





(Screw Terminals for CC Link ™

Connection for Firmware Upgrade

PLC

General Protocol Specifications

	Magaaging	Explicit and Cyclic Messaging Supported 125 word read and write data length								
	Messaging									
		🚯 Datasheet Manager —								
	Datasheet manager comes with free software	This program allows you to select and view the datasheet and transfer it to the required location Source Location C:\ProgramData\Solartron Metrology\Solartron Support Files\Datasheets Datasheets								
	pack	Title	Product	Min Version	Date	^				
	pacit	ModbusTCP PIM ADI Map for Cyclic Read D	ata PIM ModbusTCP	1.28	28/03/18					
		ModbusTCP PIM ADI Map for Cyclic Write Da	ta PIM ModbusTCP	1.28	27/03/18					
		MadeuaTCP PIM ADI Mas far all ausilable da	DIM MadhuaTCD	1 20	27/02/10					

EtherNet/IP

- One of the primary connectivity tools to different Rockwell Automation platforms, or any other PC's that support EtherNet/IP™
- Explicit Messaging aspect of the protocol has been implemented for reading and setting individual parameters,
- Cyclic messaging has been implemented to facilitate synchronised readings
- Ethernet I/P Server Mode: In server mode, the module accepts commands from one or more clients to read/write data stored in the modules internal registers

Connections

6 explicit, 4 cyclic

CIP Services Supported 0x4C CIP Data Table Read





PIM PLC Interface to Orbit (cont.)



- One of the primary connectivity tools to different Siemens platforms or any other devices that support ProfiNet[®].
- The Explicit Messaging aspect of the protocol has been implemented for reading and setting individual parameters, cyclic messaging has been implemented to facilitate synchronised readings



- EtherCAT is the open real-time Ethernet network originally developed by Beckhoff.
- The EtherCAT variant of the PIM provides both Explicit and Implicit data sets. However, they are all communicated through the same EtherCat backbone, there is a data latency reading the explicit non cyclic data.

Modbus

- The ModbusTCP PIM variant provides communications between an Orbit® network of instruments and an ModbusTCP Master.
- The address ranges define the cyclic and implicit data sections with Input registers and output from 0 to being the cyclic data and holding registers from 4112
- The ModbusRTU Interface Module (MODIM) provides a simple interface for MODBUS RTU operating over RS485.
- Data transfer from Orbit is either individual readings of modules or synchronised readings of multiple modules
- Up to 115,000 Baud Rate
- Set up as standard Orbit module that must be powered by PSIM.



CC-Link

- > CC-Link [™] is the main communication protocol for Mitsubishi PLCs.
- Status information (if supported) for each Orbit® module is mapped into the Remote Input (RX) area of the PIMs address space. The status code for each module is packed into 8-bits.
- Readings from each Orbit® module are mapped into the Remote Register (RWr) area of PIMs address space. The reading for each module is packed into two words (32-bits).

Version		1.1	10		2.00															
Cycles	Cycles 1			1				2			3				4					
Stations	1	2	3	4	1	2	3	4	1	2	3	4	1	2	3	4	1	2	3	4
Number of Orbit Modules	2	4	6	8	2	4	6	8	4	8	12	16	8	16	24	32	16	32	48	64
Module Status Available	1	>	<	>	1	~	<	✓	x	1	✓	✓	x	-	1	✓	x	1	1	✓



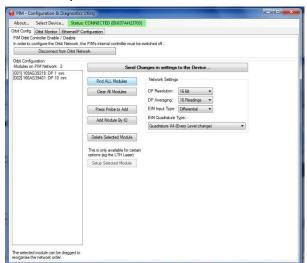


Simple set up for a PIM





- Download Orbit Support Pack for Windows
- Stack Orbit Modules to PIM
- Plug PIM to Comuter using MicroUSB to USB Cord (Included)
- Set up Orbit and Protocol Parameters

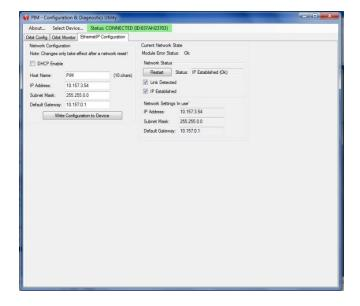


Configure output to PLC

- Set EtherNet/IP™, PROFINET®, EtherCat and CC Link ™ settings such as DHCP enable, host name, IP address, subnet mask and default gateway.
- For PROFINET this can also be done through the standard PROFINET methods – TIA portal, Pronetta).
- The configuration application is also used to set Modbus settings such as baud rate, parity, Modbus address etc.

Configure Solartron Probes

- ID all probes/sensors
- Set order of probes
- Set up EIM





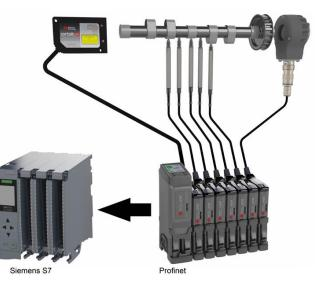
5



Sample Application

PIM Checking OD

- PIM takes readings from Laser and probes
- Also draws readings from Encoder via Encoder Interface Module
- More versatility with PIM gateway



Lasers are checking internal dimension of phone or tablet Thermocouple monitors temperature of manufacturing line Lasers are checking width mart phone or table casing Laser mounted to linear encoder, which monitors position Cell phone mounted o moving assembly line MODIM PLC (MODBUS) PSIM vork all sensors for single MODBUS formatted connection into PLC Encoder Interface Analogue interface Module Module

PIM Checking Cell Phone Casing

PIM takes readings from Laser and

PIM with Wi Gauge

PIM can connect to Solartron Wi Gauges via the Wireless Connection Module (WCM) and readings automatically sent to PLC.



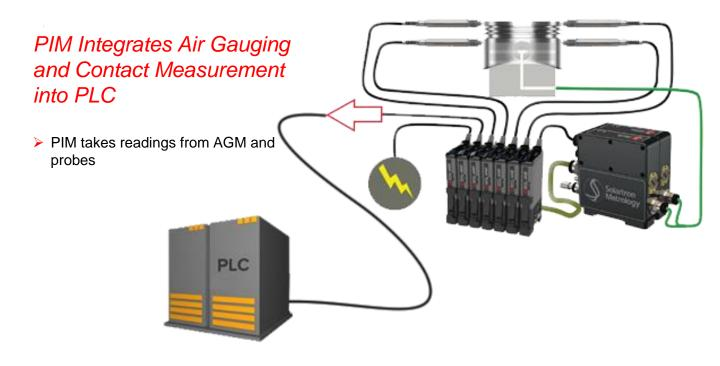




Sample Application



PIM being used with 2 digital probes to measure diameter and an AIM module to check ambient temperature





Technical Specification



Product	Ethernet/IP	Profinet	EtherCAT	MODBUS TCP	CC LINK		
Environmental							
Sealing	IP43						
Storage Temperature (°C)	0 to +60						
Operating Temperature (°C)	+5 to +60						
EMC Emissions	EN61000-6-3						
EMC Immunity	EN61000-6-2						
EMC Immunity	EN 61326-1:2013						
Shock	Do not subject to excessive shocks or loads						
Material							
PIM	ABS, Nylon, Acrylic						
Interface							
Protocol	Ethernet/IP	Profinet	EtherCAT	MODBUS TCP	CC LINK		
Messaging Types	Explic	Cyclic					
Connections	4 cyc	1					
CIP Services Supported	0x4C - CIP Data Table Read	N/A	N/A	N/A	N/A		
Reading Rate (Readings per second)	see						
Power (input)							
lo of Orbit Modules (powered) Up to 10 depending on Modue type							
lo of Orbit Modules using additonal Power Suppl 150 Using Explicit Messaging							
	50 Using Cyclic Messaging						
Display	Colour LCD with acrylic sealed cover						
Electrical Interface	ectrical Interface Etherent 2x RJ485 Connectors						

Note 1: Explicit messaging can read the following: pmeasurment, status, max and min, from 150 sensors.

Note 2: Cyclic measurment can read measuement and status synchronised from 50 sensors.

Note 3: Only Ethernet/IP supports CIP Table

Reading Rates PIMS (not applicable to MODIM)

The PIM reads synchronised data from the Orbit Network. Reading rate is dependent on the number of Modules on the Orbit Network. For one module the PIM performs 318 sets of readings per second. As the number of modules increases the number of sets of readings reduces as shown in the table below.

Number of Modules	Reading Sets/Second	Total Modules Read/Second
1	318	318
2	318	636
3	314	942
5	312	1560
10	208	2080
20	123	2460
30	90	2700
48	57	2736
64	41	2667

The Data rates will vary depending on the system and the numbers are indication only

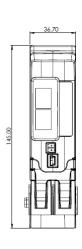


Accessories

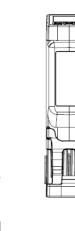


+24V Power Block with Mains leads. Available with UK, EU and US plugs Spare T-con Mounts Spare Earthing/Mounting brackets

PIM Dimensions







Note: MODIM dimensions are the same as a Standard PIE module (see catalogue)

Note: CC Link ™ PIM has screw terminals in place of Ethernet Ports)



Orbit® 3 Digital Measurement System

The Solartron Orbit® 3 Digital Measurement System, in conjunction with Solartron's wide range of transducers, provides a limitless set of measuring system solutions, with numerous different interfaces to computers and PLC's, making Orbit® 3 completely flexible. Compatible products include both Contact and Non-Contact linear measuring transducers (gauging probes), specialist transducers and third party transducer interfaces.

FEATURES

• Excellent metrology performance, high accuracy, high resolution and excellent repeatability

• Excellent lifetime value – low maintenance costs due to the high reliability of mechanics and electronics

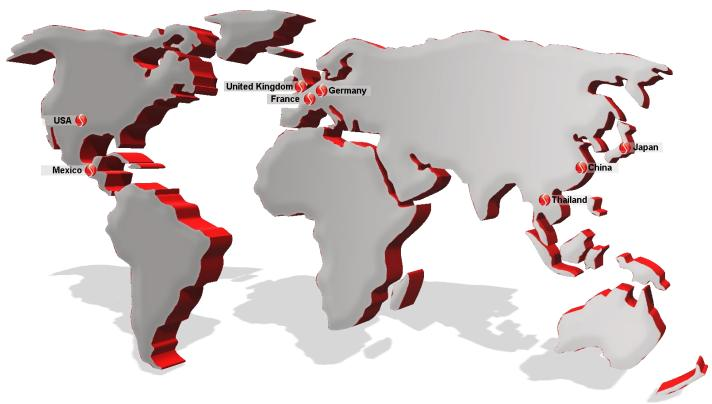
- Wide range of compatible transducers
- · Fast reading rates with high data integrity
- Network up to 150 different transducers with one interface
- Communicate with any computer or PLC
- Range of Software drivers and tools for easy set up







World Wide Sales Offices



UK Head Office and Factory

Solartron Metrology Steyning Way Bognor Regis West Sussex UK, PO22 9ST Tel: +44 (0) 1243 833333 Fax: +44 (0) 1243 833332 Email: <u>sales.solartronmetrology@ametek</u>.com

France

Ametek SAS Solartron Metrology Division Rond point de l'epine des champs Buroplus Bat D Elancourt 78990 France Tel: +33 (0) 1 30 68 89 50 Fax: +33 (0) 1 30 68 89 99 Email: Info.solartronmetrology@ametek.fr

Germany

Ametek GmbH Solartron Metrology Division Rudolf-Diesel-Strasse 16 40670 Meerbusch Tel: +49 (0) 2159 9136 500 Fax: +49 (0) 2159 9136 505 Email: <u>vertrieb.solartron@ametek.com</u>

China

Ametek Commercial Enterprise (Shanghai) Co., LtdPart A1, A4 2nd Floor Building No 1, No 526 Fute 3rd Road East Shanghai Pilot Free Trade Zone 200131 China Tel: +86 21 5763 2509 Fax: +86 21 5866 0969 Ext. 261/262 Email: china.solartronmetrology@ametek.com

USA

Solartron Metrology 915 N. New Hope Road, Suite C Gastonia, NC 28054 Tel: +1 800 873 5838 Email: <u>usasales.solartronmetrology@am</u> <u>etek.com</u>

Japan Ametek-Japan Solartron Metrology Division Tokyo Office Shiba NBF Tower (1F, 3F) 1-1-30, Shiba Diamon Minato-Ku, Tokyo, Japan (P.C.105-0012) Tel: +81 03-4520-6654 Email: <u>Mamoru.hasegawa@ametek.com</u>

Thailand

Ametek - Thailand Solartron Metrology Division No. 89/45 Moo. 15 Enterprise park Bangna-trad road, Bangkaew, Bangplee Samutprakarn, Thailand, 10540 Tel: +66 2 012 7500 Mobile: +66 92 087 9222 Email: hidenao.tanaka@ametek.com

Solartron Metrology also carries an extensive network of sales agents in all major countries. For a local contact, go to www.solartronmetrology.com/co ntact or email at sales.solartronmetrology@ametek. com

9

www.solartronmetrology.com • sales.solartronmetrology@ametek.com

Data Sheet Number 503710 Issue